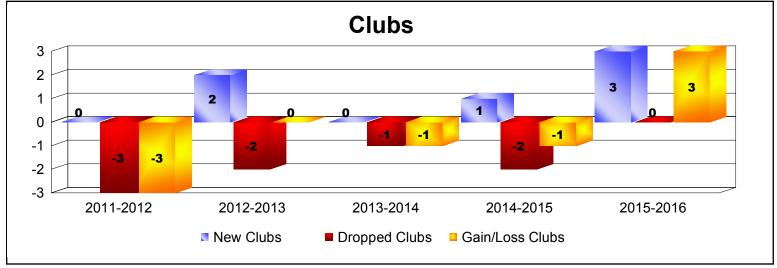
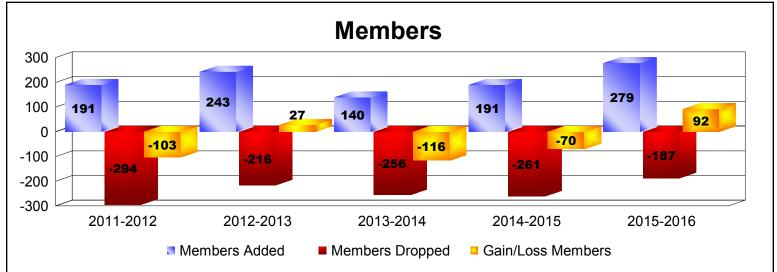
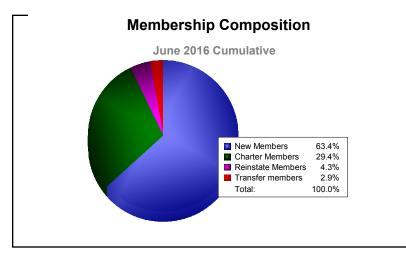
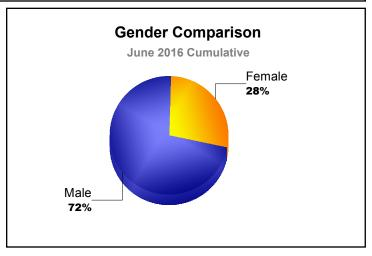
District 2 A1 As of June 2016 Cumulative

Year	New Clubs	Dropped Clubs	Gain/ Loss Clubs	New Members	Charter Members	Reinstate Members	Transfer Members	Total Member Added	Total Members Dropped	Gain/ Loss Members
2011-2012	0	-3	-3	159	0	12	20	191	-294	-103
2012-2013	2	-2	0	139	66	8	30	243	-216	27
2013-2014	0	-1	-1	119	7	6	8	140	-256	-116
2014-2015	1	-2	-1	123	37	20	11	191	-261	-70
2015-2016	3	0	3	177	82	12	8	279	-187	92
Average	1	-2	0	143	38	12	15	209	-243	-34









MBR0065 Page 1 of 1 9/15/2016 10:40:56AM